



ELEVATE

ROOFING TOOLS & ACCESSORIES CATALOGUE ISSUE 2





TOOLS AND ROOFING ACCESSORIES.

WE UNDERSTAND THAT YOU MAY NOT FIND EVERYTHING THAT YOU ARE LOOKING FOR IN OUR CATALOGUE.

SHOULD YOU REQUIRE ANY ITEMS WE DO NOT LIST WITHIN, PLEASE SPEAK TO YOUR AREA SALES MANAGER, WHO WILL BE HAPPY TO TRY AND SOURCE THESE ITEMS FOR YOU.



01922 457151 / 0845 8620240 sales@elevateproducts.co.uk







CONTENTS

Fastflow Aluminium Joist

SLATING & TILING TOOLS Hammers & Hammer Tackers	4
LEAD TOOLS	6
Plastic Lead Dressing Tools Wood Lead Dressing Tools	
GLAZING TOOLS	10
GENERAL TOOLS AND ACCESSORIES	11
Wire Chimney Guards Knives, Saws & Blades	
PROPANE GAS TORCHES	17
Calloni Torch Equipment Sievert Torch Equipment Eco Gas Torch Equipment Gas Torch Accessories Bitumen Boilers	
Boiler Accessories - Buckets & Overspill Trays Hot Air Equipment	
BUCKETS & POURING CANS	23
Plastic & Rubber Buckets Steel & Galvanised Buckets - Cans	
WORKWEAR - SAFETY - PROTECTION	24
Health & Protection	
Nail Pouches & Tool Belts & Knee Pads	
	26
Nail Pouches & Tool Belts & Knee Pads	26
Nail Pouches & Tool Belts & Knee Pads BRUSHWARE, SQUEEGEES & ROLLERS	26 29
Nail Pouches & Tool Belts & Knee Pads BRUSHWARE, SQUEEGEES & ROLLERS GRP Tools And Accessories	·
Nail Pouches & Tool Belts & Knee Pads BRUSHWARE, SQUEEGEES & ROLLERS GRP Tools And Accessories GRANUFLEX TILES Packaging	·
Nail Pouches & Tool Belts & Knee Pads BRUSHWARE, SQUEEGEES & ROLLERS GRP Tools And Accessories GRANUFLEX TILES Packaging Silicone & Building Chemicals	29
Nail Pouches & Tool Belts & Knee Pads BRUSHWARE, SQUEEGEES & ROLLERS GRP Tools And Accessories GRANUFLEX TILES Packaging Silicone & Building Chemicals FLAT ROOF DRAIN / VENT / ACCESSORIES TPE Range By Eterno Ivica PVC Range By Eterno Ivica Liquid / GRP Range By Eterno Ivica Aluminium Roof Drain	29
Nail Pouches & Tool Belts & Knee Pads BRUSHWARE, SQUEEGEES & ROLLERS GRP Tools And Accessories GRANUFLEX TILES Packaging Silicone & Building Chemicals FLAT ROOF DRAIN / VENT / ACCESSORIES TPE Range By Eterno Ivica PVC Range By Eterno Ivica Liquid / GRP Range By Eterno Ivica Aluminium Roof Drain Bird Spikes By Eterno Ivica	30











HAMMERS & HAMMER TACKERS



LEAD TOOLS



ELEVATE

WOOD LEAD DRESSING TOOLS



TOLEADBEECH50

MEDIUM WOOD LEAD DRESSER 55MM (GENUINE BEECH)

TOLEADBEECH50MED

LARGE WOOD LEAD DRESSER 60MM (GENUINE BEECH)

TOLEADDRESSLGBEECH

WOOD LEAD BENDING STICK (GENUINE BEECH)

TOLEADBENDBEECH

WOOD LEAD SETTING STICK (GENUINE BEECH)

TOLEADSETBEECH

WOOD LEAD BOSSING STICK (GENIUNE BEECH)

TOLEADBOSSBEECH

7 PIECE WOOD LEAD DRESSER KIT (GENUINE BEECH)

TOLDKBEECH





TOLEADBEECHBMSM

MEDIUM WOOD BOSSING MALLET (GENUINE BEECH)

TOLEADBEECHBMME

LARGE WOOD BOSSING MALLET (GENUINE BEECH)

TOLEADBEECHBMLG







EXTRA LARGE HALL CLIPS 25PK TOHALLCLIPPLUS













GLAZING TOOLS



















BLOWLAMP KIT

WITH GAS

TOBLOWKIT





10" ADJUSTABLE SPANNERTOADJSPAN10



2PK 24" BUNGEES TOBUN60

2PK 36" BUNGEES TOBUN90

2PK 48" BUNGEES TOBUN120















WIRE CHIMNEY GUARDS




3" CHIMNEY GUARDRDLG3WIRE

4" CHIMNEY GUARDRDLG4WIRE

6" CHIMNEY GUARDRDLG6WIRE

8" CHIMNEY GUARDRDLG8WIRE

9" CHIMNEY GUARDRDLG9WIRE



KNIVES, SAWS & BLADES

ECO RETRACTABLE BLADE TRIMMING KNIFE





ECO FOLDING KNIFE WITH SPARE BLADES

STANLEY FIXED BLADE KNIFE TOFBKSTAN



SPEAR & JACKSON FOLDING KNIFE WITH SPARE BLADES TOFKSJQ











TOFK



KNIVES, SAWS & BLADES



TOSTANBLDSTRAIGHT

STANLEY HOOKED BLADES X 5

TOSTANBLDHOOK

STANLEY CONCAVE BLADES X 5

TOSKBCONC

STANLEY STRAIGHT BLADES **100PK & DISPENSER**

TOSTSTR100





JACKSAW IRWIN

880 PLUS

TOJACKSAW



PLUS 88

21" ECO BOWSAW


TOBOW21

BAHCO BOW SAW BLADE



ECO STAIGHT BLADES X 10 TOSKB **ECO HOOKED BLADES X 10** TOKBH





115MM MORTAR **RAKING DISC**

TO115DSMRAKING



115MM DIAMOND **CUTTING BLADE**

TO115DSM



70MM SOFFIT CUTTER (HOLE SAW) INCLUDES **HEAVY DUTY ARBOR**

TOFAIHS7OSOFFIT



STIHL OIL ONE SHOT 2 STROKE OIL TOTSOSTILL

230MM DIAMOND **CUTTING BLADE** TO230DBSM



300MM DIAMOND **CUTTING** BLADE TO300DBSM



STIHL



CALLONI TORCH EQUIPMENT

CALLONI PIEZZO IGN TORCH KIT C/W 5M HOSE & REG LARGE

TOGASCALLGEKIT

CALLONI PIEZZO IGN TORCH KIT C/W 5M HOSE & REG MEDIUM

TOGASCALMEDKIT

CALLONI PIEZZO IGN TORCH KIT C/W 5M HOSE & REG SMALL

TOGASCALSMLKIT



TOGASCALLG

CALLONI PIEZZO IGN TORCH ONLY MEDIUM

TOGASCALMED

CALLONI PIEZZO IGN TORCH ONLY SMALL

TOGASCALSM



CALLONI TITANIUM PIEZZO IGN TORCH KIT C/W 5M HOSE & REG LARGE

TOGASCALLGKITTITA

CALLONI TITANIUM PIEZZO IGN TORCH KIT C/W 5M HOSE & REG MEDIUM

TOGASCALMEDKITTITA

CALLONI TITANIUM PIEZZO IGN TORCH KIT C/W 5M HOSE & REG SMALL

TOGASCALSMLKITTITA

CALLONI TITANIUM PIEZZO IGN TORCH KIT C/W 10M HOSE & REG LARGE

TOGASCALLGKITTITA10

CALLONI TITANIUM PIEZZO IGN TORCH KIT C/W 10M HOSE & REG MEDIUM


TOGASCALMEDKITTITA10

CALLONI TITANIUM PIEZZO IGN TORCH KIT C/W 10M HOSE & REG SMALL

TITANIUM

TOGASCALSMLKITTITA10










ECO GAS TORCH EQUIPMENT



45MM ECONOMY BURNER HEAD

TOGAS45HEAD

60MM ECONOMY BURNER HEAD

TOGAS60HEAD

SPARE FIBRE WASHER FOR ECONOMY BURNER HEADS

TOFIBREWASHER

200MM ECONOMY NECK TUBE

TOGAS200TUBE

350MM ECONOMY NECK TUBE

TOGAS350TUBE

600MM ECONOMY NECK TUBE

TOGAS600TUBE

ECONOMY TORCH HANDLE WITH TRIGGER

TOGASECOHANDLE

GAS TORCH ACCESSORIES







BITUMEN BOILERS



EN5GB EN10GB

5 & 10 GALLON BITUMEN BOILER NO TAP C/W ACCS

EN5GBKIT EN10GBKIT



5 & 10 GALLON BITUMEN BOILER WITH TAP

EN5GBTAP EN10GBTAP

5 & 10 GALLON BITUMEN BOILER WITH TAP C/W ACCS

EN5GBTAPKIT EN10GBTAPKIT

EN25GB



SMALL IMPACT BURNER ENSMALLBA

STANDARD IMPACT BURNER ENSBA

LARGE IMPACT BURNER

ENLBA

15 GALLON BITUMEN BOILER NO TAP

15 GALLON BITUMEN BOILER NO TAP C/W ACCS

15 GALLON BITUMEN BOILER WITH TAP EN15GBTAP

15 GALLON BITUMEN BOILER WITH TAP C/W ACCS

EN15GBTAPKIT

FN15GBKIT

25 GALLON BITUMEN BOILER NO TAP

25 GALLON BITUMEN BOILER NO TAP C/W ACCS EN25GBKIT

ALL BOILER

C/W ACCS ARE SUPPLIED WITH 5M

ARMOURED HOSE,

STANDARD BURNER
& REGULATOR

25 GALLON BITUMEN BOILER WITH TAP EN25GBTAP

25 GALLON BITUMEN BOILER WITH TAP C/W ACCS EN25GBTAPKIT

BOILER ACCESSORIES - BUCKETS & OVERSPILL TRAYS



HOT AIR EQUIPMENT



BUCKETS & POURING CANS

TOBPSS







WORKWEAR - SAFETY - PROTECTION



WORKWEAR - SAFETY - PROTECTION



NAIL POUCHES & TOOL BELTS & KNEE PADS

PREMIUM DOUBLE COMBI TOOL POUCH OIL TAN LEATHER

TODTBL

PREMIUM SINGLE 2 X POCKET NAIL POUCH OIL TAN LEATHER

TODPBLACKSINGLE





STANDARD DOUBLE COMBI TOOL BELT OIL TAN LEATHER

TODPBLACK



2" LEATHER BELT PREMIUM TOTB2L

DOUBLE ECONOMY TOOL POUCH SUEDE

TODTPS

SINGLE ECONOMY TOOL POUCH SUEDE

TODTPSINGLE











BRUSHWARE, SQUEEGEES & ROLLERS



BRUSHWARE, SQUEEGEES & ROLLERS





10" COCO BRUSH **HEAD (SOFT)**

TOBRU11.101

10" BASSINE BRUSH HEAD (HARD)

TOBRU11.301





18" BASSINE BROOM C/W HANDLE

TOBRU11.305.HS3

SMALL BRUSH STALE

TOBRU15.101 LARGE BRUSH

STALE

TOBRU15.104



TOBRU11.105HS3

24" BASSINE BROOM C/W HANDLE (HARD)

TOBRU11.306HS3





TOBRU19.201HS3

24" SQUEEGEE **WOODEN HANDLE**

TOBRU19.202HS3





GRP TOOLS AND ACCESSORIES

9" GRP APPLICATION **ROLLER C/W FRAME**

TOFGRF004

6" GRP APPLICATION ROLLER C/W FRAME

TOFGRF002

3" GRP APPLICATION **ROLLER C/W FRAME**

TOFGRF001

4" GRP MINI **ROLLER REFILL 10PK** TOARRB012



SHORT HANDLE MINI **ROLLER FRAME**

TOPRFR012

MEDIUM HANDLE MINI **ROLLER FRAME**

TOPRFR013

LONG HANDLE MINI ROLLER **FRAME** TOPRFR014



BRUSHWARE, SQUEEGEES & ROLLERS



GRANUFLEX TILES



1000 X 1000 X 25MM GRANUFLEX TILE BLACK

RT1000B

1000 X 1000 X 25MM GRANUFLEX TILE GREEN

RT1000G

1000 X 1000 X 25MM GRANUFLEX TILE GREY

RT1000GR

1000 X 1000 X 25MM GRANUFLEX TILE RED

TR1000R

Tiles should be spaced 5mm and fully adhered using PU adhesive.



PACKAGING

PALLET WRAP 400MM WIDE / 300M LONG - EXTENDED CORE 17HP (CLEAR)

TOPW

BLACK PALLET WRAP 500MM WIDE / 200M LONG EXTENDED CORE 23HP

TOPWBLK

STRAPPING FOR PALLETS 1500M REEL

TOSTRAPPS12

STEEL CLIPS FOR STRAPPING PER 2000

TOSTRAPCLIP



SILICONE & BUILDING CHEMICALS

FROST PROOFER 5 LTR

TOSOLFP5



PVA 5 LTR TOSOLPVA



THE COLLEGE STATE OF THE COLLE

1 LTR LEAD PATINATION OIL

TOPATOIL



MORTAR ADMIX 5 LTR TOSOLMA5

WHITE SILICONE TOSOLWMBDSVWH

NO NAILS ADHESIVE TOSOLNN SOLVENT CLEANER 1 LTR TOSOLCLEANERBDC



LEAD MATE SEALANT TOLEADSEAL

ROOF & GUTTER SEALANT

TOROOFSEAL



FLAT ROOF DRAIN / VENT / ACCESSORIES



FLAT ROOF DRAIN / VENT / ACCESSORIES



PVC RANGE BY ETERNO IVICA



FLAT ROOF DRAIN / VENT / ACCESSORIES

ALUMINIUM ROOF DRAIN

ALUMINIUM ROOF DRAIN ROUND PIPE

50MM ALUMINIUM ROOF DRAIN 600MM PIPE RD50ALU

63MM ALUMINIUM ROOF DRAIN 600MM PIPE

RD63ALU

100MM ALUMINIUM ROOF DRAIN 600MM PIPE

RD100ALU

150MM ALUMINIUM ROOF DRAIN 600MM PIPE

RD150ALU



ALUMINIUM PARAPET ROOF DRAIN ROUND PIPE

50MM ALUMINIUM PARAPET ROOF DRAIN 600MM ROUND PIPE

RD50PARALURD

63MM ALUMINIUM PARAPET ROOF DRAIN 600MM ROUND PIPE

RD63PARALURD

75MM ALUMINIUM PARAPET ROOF DRAIN 600MM ROUND PIPE


RD70PARALURD

100MM ALUMINIUM PARAPET ROOF DRAIN 600MM ROUND PIPE

RD100PARALURD

150MM ALUMINIUM PARAPET ROOF DRAIN 600MM ROUND PIPE

RD150PARALURD



ALUMINIUM PARAPET ROOF DRAIN SQUARE PIPE

76MM ALUMINIUM PARAPET ROOF DRAIN 600MM SQUARE PIPE


RD76PARALUSQ

100MM ALUMINIUM PARAPET ROOF DRAIN 600MM SQUARE PIPE

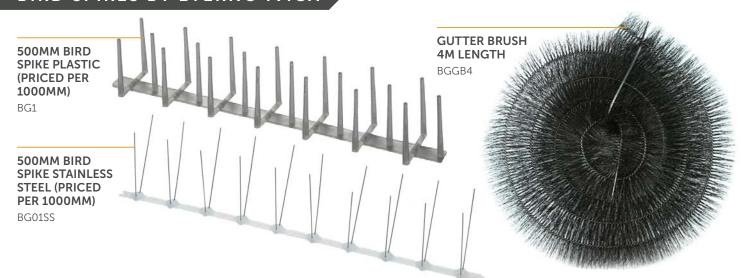
RD100PARALUSO

150MM ALUMINIUM PARAPET ROOF DRAIN 600MM SQUARE PIPE

RD150PARALUSQ



BIRD SPIKES BY ETERNO IVICA





ETERNO IVICA NEW MAXI NM ADJUSTABLE SUPPORT

The NM range of adjustable fixed head supports are perfect for any kind of raised flooring applications with a minimal slope. Slight falls can be accommodate using the Eterno Ivica range of rubber shims found in the Accessories section.

NM is suitable for a variety of applications including decking and paving and is also suitable for use with Eterno Ivica Aluminium Joist System.

FEATURES:

- > Precision adjustment from 25 to 270mm using the Eterno Adjustment key
- > Heights up to 935mm achievable with NM Extensions
- > Integral anti-noise and anti-slip rubber bi-component head
- > Smooth support base of 320cm²
- > Resistant to acids and ultraviolet deterioration
- > Resistant to temperatures from -40 °C to +120°C
- > Fully recyclable
- > Can be used in conjunction with any outdoor flooring or decking

COMPATIBLE HEADS:

- > Bi-component head for tiles
- > Head for decking
- > 2 way head for aluminium joist system
- > 4 way head for aluminium joist system

NM1	25-40mm	PSNM1
NM2	40-70mm	PSNM2
NM3	60-100mm	PSNM3
NM4	90-160mm	PSNM4
NM5	150-270mm	DCNIMS











ETERNO IVICA SE SELF-LEVELLING ADJUSTABLE SUPPORTS

The original and still the most innovative pedestal. The Eterno Ivica SE Adjustable Self-Levelling Support with a self-levelling head was the first of a long series of accessories for external elevated floors. It's a pedestal that combines superb technical features and exceptional aesthetics with maximum easiness of installation.

The dished head of the SE support enables it to correct slopes of up to 5%, adjustment is performed using an adjustment key, also manufactured by Eterno Ivica, which enables the paving to be levelled accurately with the paving in-situ. Trusted by architects, builders and installers worldwide, SE provides the perfect flooring solution.

FEATURES:

- > Self-levelling head, will automatically correct slopes of up to 5%
- > Adjustable height from 28 to 550mm, the most versatile pedestal on the market 320 cm² smooth base support
- > Fully recyclable
- > Resistant to temperatures between -40° to 120°C
- > Resistant to acids and ultraviolet deterioration
- > Suitable for use with any self-supporting outdoor paving system
- > Non-slip and anti-noise rubber incorporated in head
- > Tabs easy to remove

COMPATIBLE HEADS:

SE can be used with the following heads to make it perfect for any installation

- > Self-levelling head for tiles
- > XL Self-levelling head for tiles
- > Self-levelling head for decking
- > 2 way head for aluminium joist system
- > 4 way head for aluminium joist system

PSSE0	28-38mm	SE0	PSSE8	235-325mm	SE8
PSSE1	37.5-50mm	SE1	PSSE9	205-345mm	SE9
PSSE2	50-75mm	SE2	PSSE10	250-385mm	SE10
PSSE3	75-120mm	SE3	PSSE11	300-400mm	SE11
PSSE4	120-170mm	SE4	PSSE12	270-455mm	SE12
PSSE5	170-215mm	SE5	PSSE13	315-500mm	SE13
PSSE6	140-230mm	SE6	PSSE14	365-550mm	SE14
PSSE7	185-275mm	SE7			







SMA SELF-LEVELLING A1 RATED SUPPORT


Adjustable metal support for elevated flooring, with self-levelling tilting head that can correct slopes up to 5%.

The support consists of a 100mm x 100mm square base which is 1.8mm thick, and a screw of threaded bar at the end of which is fixed a concave element that acts as the support seat of the tilting head. The support is completed by a self-levelling tilting head with 4mm tabs and an anti-tilting locking ring.

SMA is suitable for use in Paving applications.

Height adjustment is done manually with a 4mm Allen key; the support can reach heights ranging from 27mm to 458mm.

SMA1	28-35mm	PSSMA1
SMA2	34-46mm	PSSMA2
SMA3	44-62mm	PSSMA3
SMA4	61-97mm	PSSMA4
SMA5	95-165mm	PSSMA5
SMA6	163-300mm	PSSMA6
SMA7	298-458mm	PSSMA7



SMAT SELF-LEVELLING A1 RATED SUPPORT

Adjustable metal support for elevated flooring, with self-levelling tilting head that can correct slopes up to 5%.

The support consists of a 100mm x 100mm square base which is 1.8mm thick, and a screw of threaded bar at the end of which is fixed a concave element that acts as the support seat of the tilting head. The support is completed by a self-levelling tilting head with 4mm tabs and an anti-tilting locking ring.

SMAT is used in conjunction with the Eterno Ivica Joist System and is suitable for use in Decking and Paving applications.

Height adjustment is done manually with a 4mm Allen key; the support can reach heights ranging from 27mm to 458mm.

SMA T1	28-35mm	PSSMAT1
SMA T2	34-46mm	PSSMAT2
SMA T3	44-62mm	PSSMAT3
SMAT4	61-97mm	PSSMAT4
SMA T5	95-165mm	PSSMAT5
SMA T6	163-300mm	PSSMAT6
SMA T7	298-458mm	PSSMAT7



ETERNO IVICA SBP ADJUSTABLE SUPPORT

The Eterno Ivica SBP is a value, yet still robust range of fixed head adjustable supports suitable for use with paving and decking systems. Slight slopes and imperfections in the substrate can be corrected by using the Eterno Ivica shims.

Adjusted with the standard adjustment key.



FEATURES:

- > Adjustment possible with floor in-situ
- > Smooth support base of 320 cm
- > Resistant to weathering, acids, UV rays
- > Resistant to temperatures ranging from -40 °C to +120°C
- > Fully recyclable
- > Can be used in conjunction with any outdoor flooring

COMPATIBLE HEADS:

- > Fixed head for tiles
- > Fixed head for decking
- > 2 way head for aluminium joist
- > 4 way head for aluminium joist

SBP1	29-37mm	PSSBP1
SBP2	37-52mm	PSSBP2
SBP3	52-82mm	PSSBP3
SBP4	72-122mm	PSSBP4
SBP5	114-170mm	PSSBP5
SBP6	134-212mm	PSSBP6
SBP7	177-260mm	PSSBP7
SBP8	197-300mm	PSSBP8







RANGE OF DIFFERENT HEADS FOR ALUMINIUM PAVING JOISTS



ETERNO IVICA SBPA SELF-LEVELLING ADJUSTABLE SUPPORT

The Eterno Ivica SBPA range is a smaller, value product that is still robust and sits alongside the SE range in terms of its adjustability and is also able to self-correct slopes of up to 5%.

The product is easily adjusted with the installation with the Eterno Ivica adjustment key, which means the whole floor can be levelled with the tiles in position.



FEATURES:

- > 300 cm² smooth base support
- > Entirely recyclable
- Resistant to temperatures between -40° to 120°C Resistant to acids and ultraviolet deterioration Suitable to any selfsupporting outdoor paving system

COMPATIBLE HEADS:

- > Self-levelling Bi-component head for tiles
- > Self-levelling head for decking
- > 2 way Self-levelling head for aluminium joist
- > 4 way Self-levelling head for aluminium joist

SBPA1	37-45mm	PSSBPA1
SBPA2	45-60mm	PSSBPA2
SBPA3	60-86mm	PSSBPA3
SBPA4	80-128mm	PSSBPA4
SBPA5	122-175mm	PSSBPA5
SBPA6	143-218mm	PSSBPA6
SBPA7	185-264mm	PSSBPA7
SRPAR	205-307mm	PSSRPAR









ETERNO IVICA STAR-T LOW HEIGHT ADJUSTABLE SUPPORT

This innovative little adjustable support can be used from 8mm up to 30mm and solves the problem of laying paving up to existing low door thresholds.

STAR.B is the only extension that fits Star.T, that enables to reach NM1 and SEO adjustable supports; only one height for a versatile and simple product: it is placed under the Star.T increasing its height by 5mm and with the possibility to add more Star.B on top of each others in case of need.

Using 2 Star.T Extensions with the Star.T support you can reach a height of 25mm: from this height you can use the NM supports. Using 3 Star.T Extensions with the Star.T support you can reach a height of 30mm, height beyond which it is possible to use the SE supports.







FEATURES:

- > Height adjustment with Eterno adjustment key
- > The thinnest and most adjustable in the world
- > Millimetre accurate adjustment from 8 to 30mm
- > Possibility to raise of 8mm with one of the two components, then adding 5mm extra with Star.B



20mm PS20





FIXED HEAD ADJUSTABLE PEDESTALS

Our range of Fixed Head adjustable pedestals from Eterno Ivica provide the perfect solution to any raised floor or decking project.

LOW HEIGHT SUPPORTS & PEDESTAL ACCESSORIES

Our range of fixed and adjustable supports and accessories offer everything required to complete your paving or decking project.

ACCOUSTIC PROTECTION PAD PAD 300x300x5mm







FASTFLOW ALUMINIUM JOIST



The new Fastflow aluminium joist is a "double joist" consisting of two profiles spaced by a 6.5mm gap which serves as drainage for the rapid outflow of rainwater.

It has been designed for the installation of porcelain stoneware slabs, multi-format slabs, wooden planks and composite material.

The upper part is equipped with two special channels into which a PVC gasket can be placed. As well as the anti-noise function, it also keeps the slabs or the wooden planks distanced from the aluminium joist for a perfect ventilation of the structure.

Compatible with all pedestal heads accepting aluminium joists, tile spacers that slot directly into the joist ensure paving remains secure and correctly spaced.







www.elevateproducts.co.uk

Office: 01922 457151 / 0845 8620240 sales@elevateproducts.co.uk

Unit 2A Coppice Park, Coppice Lane, Aldridge, Walsall WS9 9AA Reg Office: Westgate, Aldridge, Walsall WS9 8DJ

Images for illustration purposes only. Actual products may vary from time to time.